

.0500[1.270]

.0830[2.108]

SEL-XX-S-02

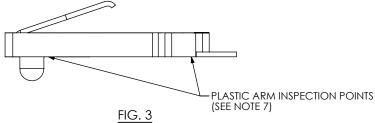
-02

C-156-02-XXX

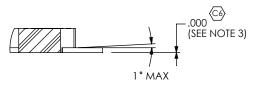
c:\enterprisevault\DWG\MISC\MKTG\SEL-1XX-XX-XXX-S-XX-MKT.SLDDRW

BY: DEAN P 2/14/2000 SHEET 1 OF 2

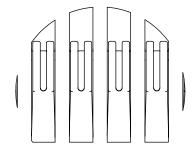
REVISION J



END VIEW FOR COPLANARITY INSPECTION



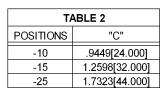
DETAIL 'A' SCALE 10:1

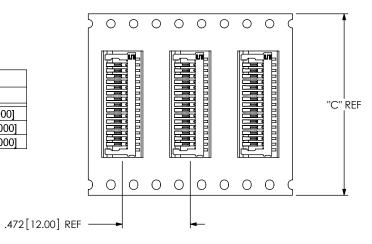


DETAIL 'B' SCALE 10:1

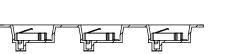
PACKAGING VIEW

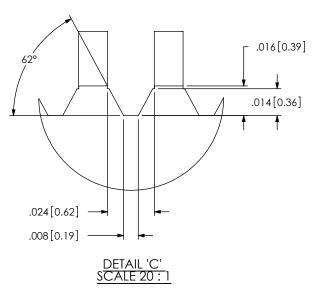
(SEL-115-02-XXX-S-TR SHOWN) (SEE NOTE 5)











PROPRIETARY NOTE

THIS DOCUMENT CONTAINS INFORMATION CONFIDENTIAL AND PROPRIETARY TO SAMTEC, INC. AND SHALL NOT BE REPRODUCED OR TRANSFERRED TO OTHER DOCUMENTS OR DISCLOSED TO OTHERS OR USED FOR ANY PURPOSE OTHER THAN THAT WHICH IT WAS OBTAINED WITHOUT THE EXPRESSED WRITTEN CONSENT OF SAMTEC, INC.

DO NOT SCALE DRAWING

SHEET SCALE: 1:0.333333



520 PARK EAST BLVD, NEW ALBANY, IN 47150 PHONE: 812-944-6733 FAX: 812-948-5047 e-Mail: info@SAMTEC.com code: 55322

DESCRIPTION:

1mm SINGLE ELEMENT LOW PROFILE ASSEMBLY

DWG. NO.

SEL-1XX-XX-XXX-S-XX

2/14/2000 BY: DEAN P SHEET 2 OF 2

c:\enterprisevault\DWG\MISC\MKTG\SEL-1XX-XXX-S-XX-MKT.SLDDRW